

## CASA OF THE 16TH JUDICIAL DISTRICT, INC.

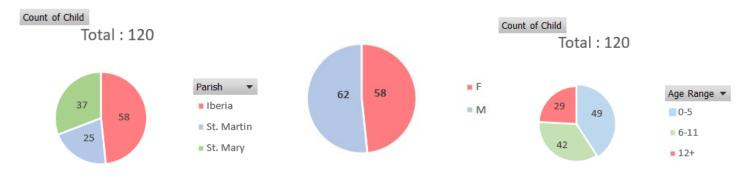
# Annual Report Fiscal Year 2022-2023

#### Financials

	Jul '22 - Jun 23		
Ordinary Income/Expense			
Income			
CASA AP	166,294.11		
Fundrasing Donation	34,520.96		
GENERAL			
Childrens Fund	15,839.00		
DONATIONS	7,474.38		
LWCC Credit	1,298.79		
GENERAL - Other	2,199.22		
Total GENERAL	26,811.39		
VOCA GRANTS			
VOCA 6085	5,577.00		
VOCA GRANTS - Other	4,853.00		
Total VOCA GRANTS	10,430.00		
Total Income	238,056.46		
Gross Profit	238,056.46		
Expense			
CASA AP - EXP			
Printing	86.93		
Total TANF Administrative Expenses	14,243.87		
Total TANF Fringe Expenses	13,853.17		
Total TANF Operating Expenses	17,008.01		
Total TANF Payroll Expenses	106,222.77		
Total TANF Professional Services	1,578.80		
TANF Supplies and Materials	1,980.18		
Total Training Expense	1,084.12		
Total Travel	11,325.47		
Total CASA AP - EXP	167,383.32		
GENERAL - EXP			
Total GENERAL - EXP	29,103.73		
LDR Small Buisness Grant 2022	14,374.94		
VOCA			
Total VOCA	11,268.61		
Total Expense	222,130.60		
Net Ordinary Income	15,925.86		
Net Income	15,925.86		

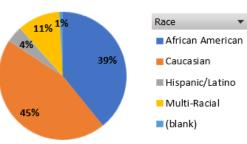
## **Statistical Data**

#### Children served

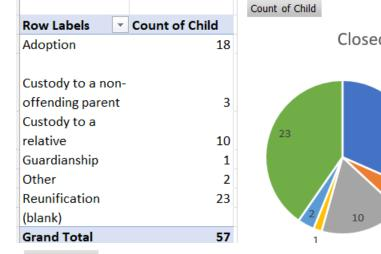


Count of Child

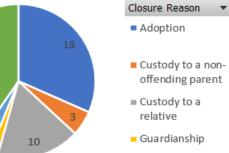
ETHNICITY



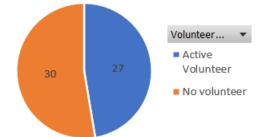
		Count of			
•	Row Labels	Child			
an American	African American	47			
asian	Caucasian	54			
anic/Latino	Hispanic/Latino	5			
-Racial	Multi-Racial	13			
k)	(blank)	1			
	Grand Total	120			



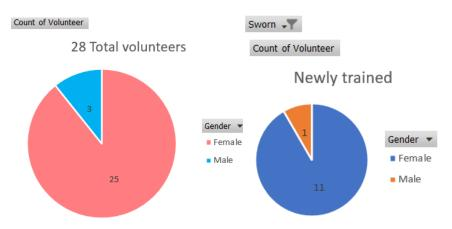
Closed cases : 57



Count of Child



### Volunteer Data



Age	c	Count	%				
21 - 29		4	14.29	Race Only		Count	%
30 - 39		6	21.43	African American		8	28.57
40 - 49		7	25.00	Caucasian		18	64.29
50 - 59		4	14.29	Hispanic/Latino		1	3.57
60 and Over		7	25.00	Native American		1	3.57
	Total	28			Total	28	

Total Volunteer hours : 870